

Nissei Club seminar

日西経済友好会定例会

Economic and Commercial Office of the Embassy of Spain in Tokyo



Real GDP growth evolution and perspectives





80,6%

CASES PER 100.000 PEOPLE DURING THE LAST 14 DAYS (11/23/21)

92

GDP INTERANUAL GROWTH OF Q2 2021

17,5%

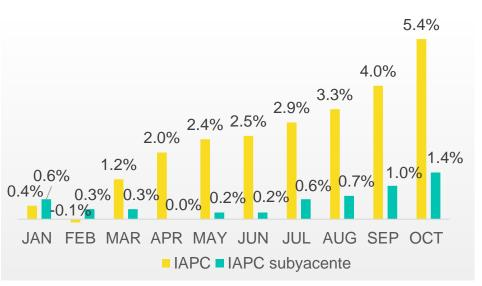
RECOVERY OF THE ECONOMY

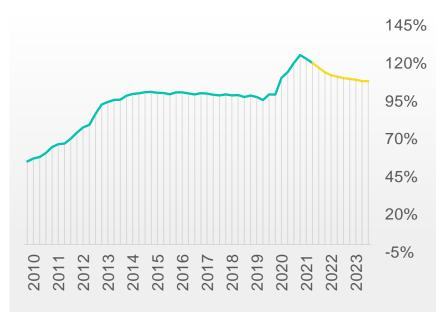
2022

Source: Bank of Spain, Ministry of Economic Issues and Digital Transformation, Healthcare Ministry



Inflation in Spain during 2021





Source: Bank of Spain

RISE IN ENERGY PRICE

AVERAGE INFLATION 2020

208,05 €/mWh -0,3%

MAX. GROSS DEBT (2020) GROSS DEBT (OCT 2021)

125%

108%



Index of Consumption Confidence

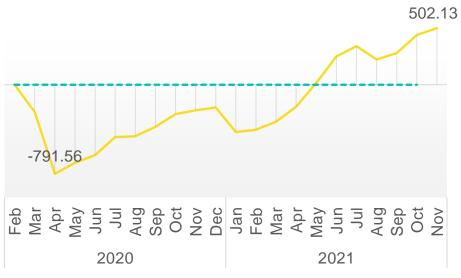


SAVING RATES KEEPS PMI (PURCHASING MANAGERS INDEX)

8,8%

57,4

Changes in social security affiliations since COVID-19 (Thousand of people)



RECOVERY OF EMPLOYMENT AFTER THE EPIDEMIC

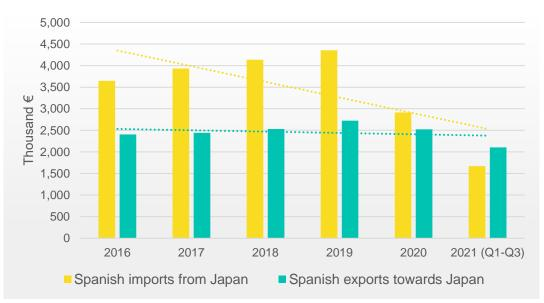
99,7%

NUMBER OF ERTE IN OCTOBER 2021

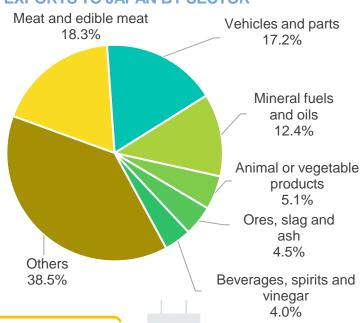
142.000



Bilateral commerce



EXPORTS TO JAPAN BY SECTOR



Source: International Trade Center

EXPORTS INTERANUAL INCREASE OF Q2 2021

LEVEL OF EXPORTS OF CARS IN 2021 (Q1-Q3) COMPARED TO 2020

JAPAN IN THE RANKING OF COUNTRIES

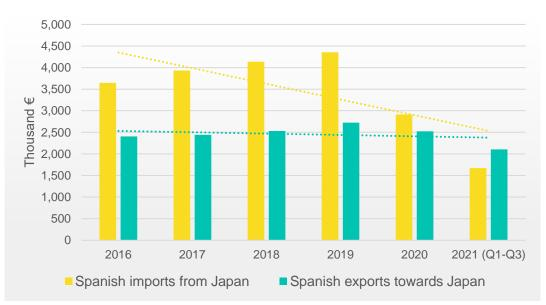
18

50%

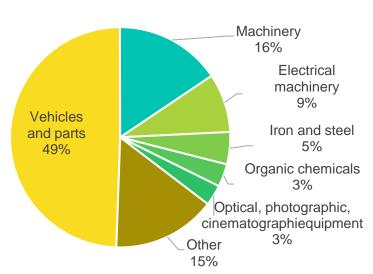
90%



Bilateral commerce



IMPORTS FROM JAPAN BY SECTOR



Source: International Trade Center

IMPORTS INTERANUAL INCREASE OF Q2 2021

LEVEL OF IMPORTS OF CARS IN 2021 (Q1-Q3) COMPARED TO 2020

JAPAN IN THE RANKING

OF COUNTRIES

22%



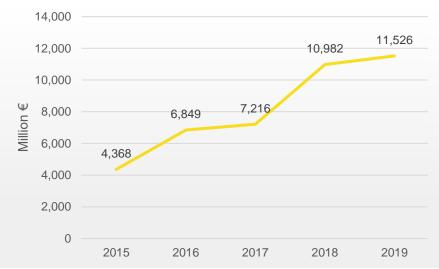




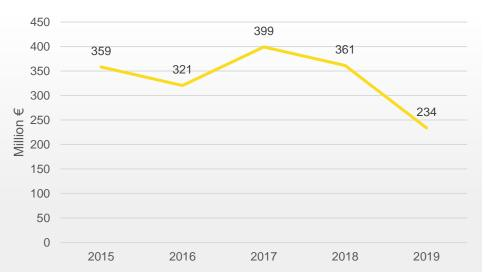


Investment

GROSS AND NET FDI FROM JAPAN TO SPAIN



GROSS AND NET FDI FROM SPAIN TO JAPAN



Source: DataInvex

JAPANESE INVERSION **STOCK IN SPAIN IN 2019**

GROSS INVESTMENT FLOW JAN-JUN 2021

11.525M€

23,4M€



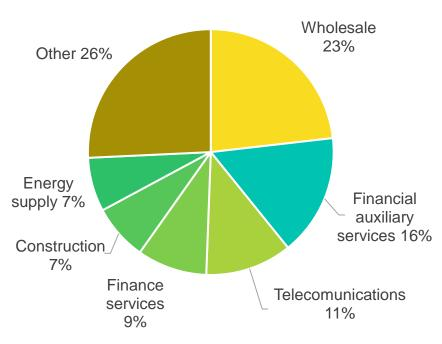
SPANISH INVERSION STOCK IN JAPAN IN 2019 **GROSS INVESTMENT FLOW JAN-JUN 2021**

233,94M€ 16,45M€



Investment

MAIN SECTORS OF INVESMENT IN SPAIN FROM 2019-2021



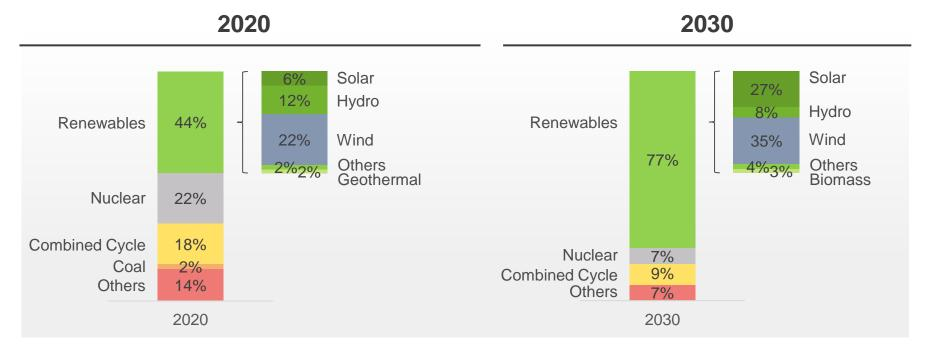
Source: DataInvex

MAIN OPERATIONS BY JAPANESE COMPANIES (2018-2021)

Year	Japanese company	Spanish company	Sector	Value (M€)
2021	Orix	Elawan	Renovable	800
2018	Suntory Holdings	Beam Holding Management SL	Drinks	786,9
2021	ONIVIA	MásMóvil	IT	390
2019	TOWA Corporation	Pensa (Steve)	Pharmaceutical	320
2018	LIFULL Co Ltd	Mitula Group Ltd	High Technology	117,9
2021	Softbank	JobandTalent	Recruit	100







Source: Red Eléctrica de España (REE) and "Plan Nacional Integrado Energía y Clima (PNIEC) 2021-2030" by Ministry for the Ecological Transition and Demographic Challenge of Spain

Spain's Recovery, Resilience and Transformation Plan

GREEN TRANSITION

DIGITAL TRANSFORMATION

SOCIAL AND TERRITORIAL COHESION

GENDER EQUALITY

TOTAL AMOUNT

69.500 M€

Green transition 39.7%

Digital Transformation 28.2%

Social and Territorial Cohesion 10.5%

Gender equality 21.6%

APPROBED BY TTHE EUROPEAN COMISION IN

PREFINANCIATION RECEBED BY SPAIN (AUG 2021)

APPROVAL OF THE FIRST DEPOSITION OF THE NEXT GENERATION FUNDS (NOV 21)

July 2021

9.036 M€

10.000 M€

Energy Transition Plan

EXPECTED ECONOMIC GROWTH IN 2030

1,8% GDP

EXPECTED EMPLOYMENT GROWTH IN 2030

350.000

40,29%





% OF RENEWABLE ENERGY IN FINAL CONSUMPTION 2030

42%

% OF RENEWABLE ENERGY IN THE ENERGETIC MIX IN 2030

74%

% OF REDUCTION OF CO2 EMMISSIONS

23%

% IMPROVEMENT OF ENERGY EFFICIENCY

39,5%

Source: Recovery Transformation and Resilience Plan



Digital Transition Plan

INCREASE TELEWORKING IN THE PUBLIC ADMINISTRATION

150,000

% OF POPULATION CONNECTED TO THE INTERNET

100%

% POPULATION CONNECTED TO 5G INTERNET

70%



% OF PUBLIC SERVICES IN ONE SINGLE APP BY 2025

50%

% OF REVENUE OF SMES FROM E-COMMERCE

25%

INCREASE VOLUME OF AUDIOVISUAL PRODUCTIONS

30%

Source: Recovery Transformation and Resilience Plan



Thank you! ありがとうございます!